Open Access

Wound inflammation post-orchiectomy affects the social dynamic of Nelore bulls



Caique Marques Marcelino¹, Pedro Henrique Esteves Trindade^{1*†}, Henry David Mogollón García¹, Antonio Guilherme Roncada Pupulim¹, Cyntia Ludovico Martins², Guilherme Rizzoto¹, Francisco Teixeira-Neto¹, Fernanda Macitelli³, John Patrick Kastelic⁴ and João Carlos Pinheiro Ferreira^{1†}

Abstract

Background Confinement of cattle imposes spatial restrictions and predisposes to aversive social encounters that can lead to contusions, wounds, pain, stress, fright, and reduced productivity. Although endogenous testosterone concentrations are linked to agonistic dominance behaviors in males, it is unknown whether decreased blood testosterone concentrations after castration alter social hierarchy rank in Nelore bulls. Therefore, in this study, we investigated the impact of the surgical would inflammation post-orchiectomy on social dynamics in a group of Nelore bulls (*Bos indicus*). Fourteen Nelore (Bos indicus) bulls were castrated and assessed pre- and post-surgically. Parameters evaluated were agonistic (mounting, headbutting, and fighting) and affiliative (head-play) behavior, plasma testosterone concentrations, average daily weight gain (ADG), and a score for severity of post-surgical infection. Exploratory statistics included social network analysis (SNA), hierarchy rank delta (Δ), and principal component analysis (PCA). Furthermore, statistical inferences included the Wilcoxon test, multiple logistic regression models, and Spearman's correlation.

Results The social dynamic of Nelore bulls was modified after castration based on the findings of the SNA and the PCA. The moderate correlation between the postoperative inflammation level with the Δ , and the significant effect of this level in the logistic model post-castration were partially attributed to effects of pain on social relations.

Conclusions Our findings suggest the severity of post-surgical inflammation, which has an association with pain intensity, was closely associated with changes in the social hierarchy.

Keywords Animal welfare, Cattle, Dominance, Hierarchy, Pain

[†]Pedro Henrique Esteves Trindade and João Carlos Pinheiro Ferreira these authors contributed equally to this work.

*Correspondence:

Pedro Henrique Esteves Trindade

pedro.trindade@unesp.br

 ¹ Department of Veterinary Surgery and Animal Reproduction, School of Veterinary Medicine and Animal Science, São Paulo State University, Street Prof. Dr. Walter Maurício Correa, Botucatu 18618-681, Brazil
 ² Department of Animal Production and Preventive Veterinary Medine, School of Veterinary Medicine and Animal Science, São Paulo State University, Street Dr. José Barbosa de Barros, Botucatu 18610-307, Brazil
 ³ Institute of Health Sciences, Mato Grosso Federal University, Av.

Alezandre Ferronato, Sinop 78550-728, Brazil

⁴ Department of Production Animal Health, Faculty of Veterinary Medicine, University of Calgary, 3330 Hospital Dr NW, Calgary, Canada

Background

In the past few decades, there is increasing worldwide concern regarding production animal welfare [1]. Welfare status can be impacted by various stimuli that modulate the homeostasis of biological functions affecting physiological and mental states in animals [2–4]. In that regard, several factors involved in beef cattle production may reduce bovine welfare, including intensification of animal production in a confinement system [5].

Confinement imposes spatial restrictions, resulting in competitive encounters and violation of individual spaces; consequently, there is intensification of agonistic social behaviors (e.g., pushing, mounting, fighting,



© The Author(s) 2023. **Open Access** This article is licensed under a Creative Commons Attribution 4.0 International License, which permits use, sharing, adaptation, distribution and reproduction in any medium or format, as long as you give appropriate credit to the original author(s) and the source, provide a link to the Creative Commons licence, and indicate if changes were made. The images or other third party material in this article are included in the article's Creative Commons licence, unless indicated otherwise in a credit line to the material. If material is not included in the article's Creative Commons licence and your intended use is not permitted by statutory regulation or exceeds the permitted use, you will need to obtain permission directly from the copyright holder. To view a copy of this licence, visit http://creativecommons.org/licenses/by/4.0/. The Creative Commons Public Domain Dedication waiver (http://creativecommons.org/publicdomain/zero/1.0/) applies to the data made available in this article, unless otherwise stated in a credit line to the data.

and headbutting) [6–10], as well as a reduction in affiliative behaviors (e.g., head-play and grooming) [11]. Furthermore, prior to entering confinement, cattle are usually sorted by weight, age, and sex and placed in a pen with cattle from various origins [12]. Mixing of animal groups can also occur at the end of the confinement period to regroup cattle from other pens that were not sent to slaughter. In both cases, regrouping modifies the primary social order [13, 14], leading to instability in the social ranking of the herd and increasing agonistic interactions to establish a new hierarchy [6, 7, 9, 10]. These agonistic social interactions can cause contusions, physical lesions, and mental states of pain, stress, and fear, reducing welfare status [15] and cattle productivity [7, 11].

Exacerbated displays of agonistic behavior in males are apparently modulated by endogenous testosterone [16]. In non-human primates [17–20], rats [21] and guinea pigs [22] alpha males (non-castrated) had higher testosterone concentrations than subordinate males. In cattle, testosterone propionate can modulate some behavioral patterns, e.g., thyroidectomized *Bos taurus* males recovered physical activity and sexual behavior [23]. Similarly, in heifers, testosterone propionate leads to dominance in the social hierarchy rank compared to untreated animals, with no increase in agonistic interactions, with the previous dominance restored after treatment ended [10].

Castration of bulls has been associated with easier and safer animal handling and reductions in lesions and aggressive behavior [24–29]. However, whether post-castration reductions in testosterone concentrations and postoperative consequences affect social interactions in cattle is unknown. Our objective was to investigate the impact of surgical castration on social dynamics in a group of Nelore bulls.

Results

Regarding social network analysis (SNA), numbers of connections and reciprocity of the agonistic and affiliative interactions in the social networks (Table 1), as well as separation of the ellipses corresponding to the precastration period (majorly positioned in the bottom-right quadrant) and post-castration (majorly positioned in the top-left quadrant) of the principal component analysis (PCA) (Fig. 1). These exploratory results suggest a modification in the hierarchical structure when comparing pre- *vs* post-castration moments.

On the first dimension of the PCA, the loading value of testosterone concentrations (0.57) indicated it had limited association with other variables and only limited contributions in the dimension (Table S2). The SNA indicated an inversion of the individual social conduct for bulls that downgraded the scores of the authorship of agonistic (Bulls 1, 6, and 9) and/or affiliative behaviors (bulls 5, 7, 11, and 12) (Fig. 2).

Comparisons between moments indicated that the group of cattle had increased tolerance in receiving agonistic behaviors (ReceptorsAG). Furthermore, the interactive capacity between the whole group for affiliative behaviors (ClosenessAF), body weight and ADG, also a decreased total number of affiliative interactions (Degree ALLAF), tolerance to receive (Degree INAF) affiliative behaviors, testosterone, and BI post castration (Table 2).

In the post-castration evaluation, four bulls had a mild inflammation of their surgical wound (Bulls 2, 6, 7 and 12), two had a moderate inflammation (Bulls 10 and 13), and one had severe inflammation (Bull 5) (Table S1). Only the inflammation level had significance in the experimental design to explain upgrading or downgrading in the post-castration ranking (Table 3); consequently, all animals with negative delta (Δ) in the ranking had some degree of post-surgical inflammation, with Bull 7 being the only exception (Fig. 3). The Δ of the ranking had a

Table 1 Descriptive parameters for analysis of the social network built for agonistic and affiliative behaviors before and after castration of Nelore bulls

Parameters	Agonistic		Affiliative	
	Pre-castration	Post-castration	Pre-castration	Post-castration
Density	0.54	0.34	0.39	0.19
Asym	64	53	15	17
NULL	10	34	33	28
Diameter	4	9	4	3
Connections	98	61	51	17
Reciprocity	0.35	0.13	0.71	0.00

Density = percentage of existent social interaction in the social network; Asym = parameter that estimates the asymmetry degree considering the direction of the paths (interactions); NULL = number of possible interactions between bull that didn't take place in the social network; Diameter = diameter of the social network; Connections = number of existent interactions in the social network; and Reciprocity = probability of the bulls to display mutual social interactions

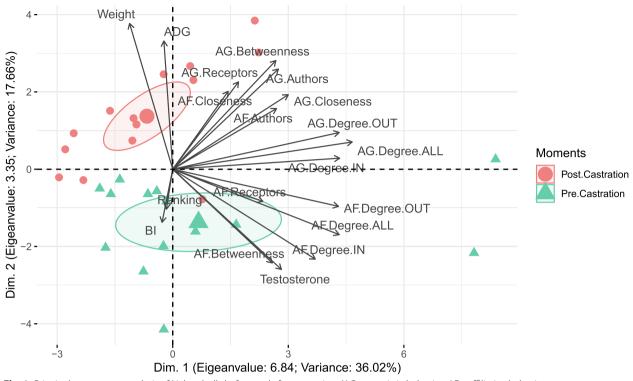


Fig. 1 Principal component analysis of Nelore bulls before and after castration. (AG = agonistic behavior; AF = affiliative behavior; Betweenness = parameter that quantifies the number of times that a bull acts as a bridge throughout the shortest path between two other bulls; Closeness = parameter that quantifies the proximity that a bull has with every bull in the social network; Degree ALL = total number of social interactions (authoring and receiving); Degree IN = number of receivals in the social interaction; Degree OUT = number of receivals in the social interaction; Authors = score of bulls with higher authoring and smaller receiving index of social interactions; Receptors = score of bulls with smaller authoring and higher receiving index in the social interaction; ADG = average daily weight gain; and BI = balance index)

moderate negative correlation (rho = -0.68; P = 0.0073) with level of inflammation. However, there was no difference for post-castration average daily weight gain (ADG) between bulls with Δ negative or Δ positive ranking (respectively, mean and range 0.46: 0.00 – 0.99 and 0.53: -0.53 - 1.39; P = 0.4036).

Discussion

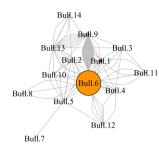
The novelty of this study was the investigation of effects of surgical castration on social dynamics of bulls. In this study, the structure of the social hierarchy ranking of the Nelore bulls changed after the castration. There was no clear influence of testosterone in this phenomenon. However, there were strong indications connecting the level of post-castration inflammation with changes in the social hierarchy ranking, perhaps related to pain level. Therefore, our findings indicated the need for further studies investigating the relationship between pain relief and maintenance of the social hierarchy rank to promote animal welfare and productivity.

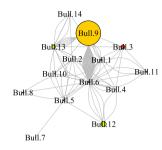
In our study, the increase in the tolerance to receive agonistic behaviors, the reduction of reciprocity of social interactions, and lower density in the social network after castration were interpreted as responses to reduced aggressivity. This was expected, as during the last four decades, studies with *B. taurus* and *B. indicus* bulls have demonstrated that castration reduces the display and repertoire of social behaviors related to aggressivity, thereby improving cattle welfare [24–29].

Another novelty of this study was that in addition to the reduction in the post-castration agonistic interactions being a clear improvement in welfare [24], organization of the social hierarchy, as demonstrated by the SNA, was strongly modified. Social organization is based on dominant-subordinate relationships, established through fighting, pursuing, pushing, and headbutting [6, 7, 9]. Therefore, it was plausible that these animals intensified their agonistic interactions until a new hierarchy was established, determined by reductions in aggressive social encounters [30], as observed after castration in this study.

Interestingly, the process of establishing a social hierarchy can reduce cattle welfare, including potential lesions, pain, stress, and fear [15], in addition to

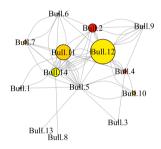
Authors of Agonistic Behaviour Pre-Castration

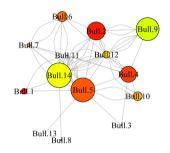




Receptors of Agonistic Behaviour Pre-Castration

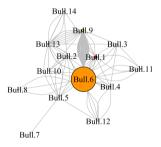
Authors of Agonistic Behaviour Post-Castration



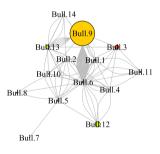


Receptors of Agonistic Behaviour Post-Castration

Authors of Affiliative Behaviour Pre-Castration



Receptors of Affiliative Behaviour Pre-Castration



Authors of Affiliative Behaviour Post-Castration

Receptors of Affiliative Behaviour Post-Castration

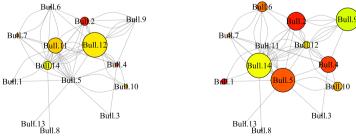


Fig. 2 Representation of the net analysis built with agonistic and affiliative behaviors in Nelore bulls before and after castration. (Bulls are represented by nodes (circles). The diameter of the nodes is proportional to the score of the author or the receptor. Lines indicate the interaction between each bull. Author score = score of bulls with higher authoring and smaller receiving index of social interactions; Receptor score = score of bulls with smaller authoring and higher receiving index in social interactions)

Table 2 Median (minimum; maximum) of social interaction parameters of the social network analysis for agonistic (AG) and affiliative (AF) behaviors, balance index (BI), testosterone concentration, weight, and average daily weight gain (ADG) before and after castration of Nelore bulls

Parameters	Pre-castration Median (min; max)	Post-castration Median (min; max)
Betweenness _{AG}	7.62 (0.00; 66.21)	14.96 (0.00; 42.70)
Closeness _{AG}	0.04 (0.03; 0.06)	0.04 (0.031; 0.06)
Degree ALL _{AG}	8.00 (1.00; 55.00)	7.50 (1.00; 21.00)
Degree IN _{AG}	5.00 (0.00; 24.00)	3.50 (1.00; 13.00)
Degree OUT _{AG}	4.00 (0.00; 31.00)	2.5 (0.00; 18.00)
Authors _{AG}	0.01 (2.15 ⁻¹⁸ ; 1.00)	0.10 (6.61 ⁻¹⁸ ; 1.00)
Receptors _{AG}	0.05 (1.00 ⁻²⁶ ; 1.00) ^b	0.32 (5.36 ⁻³ ; 1.00) ^a
Betweenness _{AF}	0.66 (0.00; 13.74)	0.00 (0.00; 8.00)
Closeness _{AF}	0.02 (0.00; 0.03) ^b	0.04 (0.00; 0.08) ^a
Degree ALL _{AF}	5.00 (0.00; 31.00) ^a	1.50 (0.00; 10.00) ^b
Degree IN _{AF}	3.50 (0.00; 12.00) ^a	0.00 (0.00; 9.00) ^b
Degree OUT _{AF}	2.00 (0.00; 19.00)	1.00 (0.00; 5.00)
Authors _{AF}	0.07 (4.83 ⁻¹⁸ ; 1.00)	0.16 (1.83 ⁻¹⁷ ; 1.00)
Receptors _{AF}	0.16 (1.96 ⁻³ ; 1.00)	0.09 (8.39 ⁻¹⁸ ; 1.00)
Testosterone	3,529.80 (643.90; 15,600.60) ^a	3.90 (3.90; 3.90) ^b
Weight	432.00 (386.00; 483.00) ^b	521.00 (464.00; 592.00) ^a
ADG	-1.76 (-6.56; -0.92) ^b	0.47 (-0.53; 1.39) ^a
BI	1.24 (2.50 ⁻¹⁰ ; 33.50) ^a	0.03 (5.00 ⁻¹¹ ; 8.96) ^b

Betweenness = parameter that quantifies the number of times that a bull acts as a bridge throughout the shortest path between two other bulls; Closeness = parameter that quantifies the proximity that a bull has with every bull in the social network; Degree ALL = total number of social interactions (authoring and receiving); Degree IN = number of receivals in the social interaction; Degree OUT = number of receivals in the social interaction; Authors = score of bulls with higher authoring and smaller receiving index of social interactions; Receptors = score of bulls with smaller authoring and higher receiving index in the social interactions; ADG = average daily weight gain; and BI = balance index. Different letters between the columns indicate a difference (P < 0.05), with a > b

reductions in productivity [7, 11]. However, in this study, there was no statistical difference in the ADG of bulls that upgraded or downgraded in the hierarchy ranking, nor any significant effect of ADG or weight in the model of the Δ of the ranking, contrary

to previous reports. This can be partially explained by the limited number of cattle used in the study (n = 14) and feeding a maintenance diet. In 37 Friesian bulls, there was an effect of social ranking on ADG [11], whereas Jersey/Holstein heifers with a lower classification in the social hierarchy had less access to feed [31].

We hypothesized that after surgical castration testosterone reductions affect social hierarchy rank in Nelore bulls. For non-human primates [17-20], rats [21], guinea pigs [22], and bulls [23], dominant males have higher testosterone concentrations than their subordinates. Conversely, the limited association between testosterone concentrations and other variables (loading value in the first dimension of the PCA) and the lack of significance (p > 0.05) in the modeling of the Δ of the pre-castration ranking indicated the absence of an evident influence of testosterone in modulation of social hierarchy, as observed in rats [32-34]. Furthermore, it was recently reported that the dominance hierarchy can be very sensitive to stress factors in the social context. In that regard, previous stress experiences, including during neuroendocrine development, can determine future social dynamics [35-38]. The controversy of the previous studies highlighted the complexity of the hierarchical structure and challenged the paradigm that endogenous testosterone is the singular key to understanding the social hierarchy in a gregarious species.

Pain can be a stress-inducing factor capable of modulating social interactions in laboratory animals [39]. For example, in alpha male rabbits, acute pain induced by intra-plantar application of formalin reduced displays of aggressive behavior [40]. Conversely, mice treated with either formalin (intra-plantar) or acetic acid (intra-peritoneal) had increased aggressive behavior after 7 d, indicating that long-lasting pain can impact 'social memory' (the individual perception of hierarchy position of each animal in the group), causing instability in the group's social organization [41]. Additionally,

Table 3 Estimated value, standard deviation, z-value, and p-value of the logistic regression before and after castration of Nelore bulls

Model		Estimate	Standard Error	Z-value	P-value
Pre-castration	(Intercept)	-0.06544	10.42763	-0.006	0.995
	Weight	-0.00152	0.023175	-0.066	0.948
	ADG	0.002976	0.420582	0.007	0.994
	Testosterone	0.000146	0.000129	1.133	0.257
Post-castration	(Intercept)	-20.5786	13.834	-1.488	0.1369
	Weight	0.03827	0.02492	1.536	0.1246
	ADG	-1.02773	2.12802	-0.483	0.6291
	Inflammation score	3.21203	1.57587	2.038	0.0415
	Surgery order	-0.18789	0.2756	-0.682	0.4954

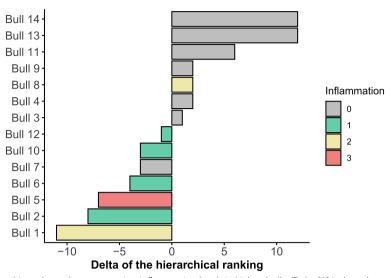


Fig. 3 Delta (Δ) of the ranking hierarchy and post-castration inflammation levels in Nelore bulls. (Delta [Δ] is the subtraction of post-castration hierarchy rank of one animal from the pre-castration rank. Inflammation level score was defined as 0, 1, 2 and 3 [corresponding to absence, mild, moderate and severe inflammation, respectively])

alpha male mice with induced neuropathic pain downgraded their social position compared to males not exposed to pain [42].

In the present study, modifications in the social ranking of bulls post-castration, the moderate correlation between the surgical wound inflammation postorchiectomy level with the Δ of the ranking, and the significant effect of this level in the logistic model postcastration were partially attributed to effects of pain on social relations. We inferred that pain originating from surgical wound inflammation post-orchiectomy modified hierarchy. Furthermore, another perspective is that the treatment of such surgical wounds post castration could have increased stress, potentializing the indisposition towards socialization and impairing its social position, since most bulls in this study with any degree of inflammation downgraded their position in social rank. Perhaps maintenance of the social hierarchy is dynamic and sensitive to the perceptible opportunities for each bull, allowing upgrading in social ranking in the face of stressful factors impacting the group. This can be understood as an adaptive value for species' survival, based on the Darwinian theory. In summary, there was a modification in social hierarchy in a medium-term after the would inflammatory episode; however, the short-term response needs to be evaluated to improve understanding of the influence of pain on social hierarchy of the bulls. This is important, since several events may have occurred between the pre- and post-castration behavioral evaluations, which were not documented in our study, and which should be investigated in the future. Our results represent the first step in the investigation about surgical castration and social dynamics of bulls.

The present study was not without limitations. Despite only a limited number of animals used (n=14), they displayed social interactions sufficiently capable of differentiating pre- and post-castration social hierarchy. Plausibly, a survey with more bulls, such as in commercial feedlots, would result in an even further increase in social interactions. Lastly, to castrate only three bulls every 15 d could have impacted our study's findings; however, the logistic model of the Δ of the ranking postcastration did not indicate any significant effects related to the sequence in which the bulls were castrated. We emphasize that this was an opportunistic study, and the experimental design employed here was limited by the main experiment with the same animals [43]. In addition, the choice of design also supported the 4 R's concept [44, 45] to reduce the number of animals used in research. Furthermore, bulls were not castrated on the same day; therefore, the study's experimental design emulated, to an extent, a real field scenario.

In a practical way, our results suggested that intensification of agonistic social encounters was affected by surgical wound inflammation post-orchiectomy. This finding strengthens the importance of diagnosis and treatment of pain to minimize social instability of the group; regardless, pain relief is essential to reduce suffering [46]. Therefore, adequate analgesia after any painful procedure during confinement is of fundamental importance. Furthermore, such actions are relevant in reducing the intensification of agonistic behaviors to mitigate economic losses and reductions in welfare status.

Conclusions

In this study, a change in the social hierarchy order of Nelore bulls after surgical castration was apparently associated with surgical wound inflammation post-orchiectomy.

Methods

The Animal Care Committee of the host institution approved this study (ID 029/2018). A fortunate opportunity of another study from our team [43] taking place at our institution facilitated analysis of the behavioral data of the same group of bulls; furthermore, this approach supported the 4R's (reduce, replace, refine and, respect; [44, 45]).

Animals, handling, and procedures

Fourteen Nelore bulls (B. indicus; ~2 y; ~400 kg) were used in the study, all derived from the same commercial herd. After arrival at our institution, the bulls were individually restrained in a cattle handling chute, body weight recorded and a 10-mL blood sample collected from coccygeal vessels into heparinized tubes (DsysLAB[®], Curitiba, PR, Brasil) that were centrifuged (2,000×g for 5 min) and plasma removed and frozen (-20 °C) pending a testosterone assay.

The bulls were housed together in one outdoor pen $(10 \times 15 \text{ m}; 150 \text{ m}2)$ with 1.25 m of feeder area and ad libitum water provided through an automatic auto-fill water tank (1,500 L; diameter, 1.5 m). For acclimatization, for 15 d after arrival, there was minimal human contact, only providing feed and cleaning the feeder and water tank. Twice daily, the bulls were fed a maintenance diet comprised of corn silage (63.18%), cornmeal (20.58%), cottonseed meal (10.77%), sugarcane bagasse (4.11%), urea (0.69%), limestone (0.5%) and mineral salt (0.17%).

After 15-d acclimatization, bulls were weighed a second time, average daily weight gain (ADG) calculated, and the data related to the pre-castration period. Throughout the subsequent 5-d interval, behavioral assessments were performed (described below); on the first day, the animals underwent general anesthesia, were exposed to testicular heat stress (3 h at \leq 40 °C) and castrated immediately thereafter, as described [43]. Three bulls were submitted to these procedures every two weeks until all were castrated. The order of operation was based on the scrotal circumference (descend order), as required by the principal experiment that bulls were used [43].

Prophylactic antimicrobial therapy was administered before castration (1.1 mg/kg of ceftiofur IM, Cef50[®], União Química Farmacêutica Nacional S/A, Embu-Guaçu, SP, Brazil). Furthermore, a nonsteroidal anti-inflammatory and analgesic treatment was given (1.1 mg/kg of flunixin meglumine IV, Banamine[®], MSD Saúde Animal, Cruzeiro, SP, Brazil). Post-surgical inflammations were treated symptomatically. The wound was cleaned with water and antiseptic solution (Riodeine Dermatologico Suave Tópico®, Rioquímica, São José do Rio Preto, SP, Brazil) followed by application of insect repellent (Tanidil, Bayer®, São Paulo, SP, Brazil) and an agent to promote cicatrisation (Unguento Chemitec[®], Chemitec Agro-Veterinária, São Paulo, SP, Brazil). Furthermore, the animals were treated with 12,000 IU/kg of benzylpenicillin benzathine, benzylpenicillin procaine, benzylpenicillin potassium IM, and 5 mg/kg disulfate dihydrostreptomycin disulfate base and streptomycin base IM (Penta-biotic 6,000,000 UI®, Zoetis, São Paulo, SP, Brazil). Furthermore, they were weighed twice (3 and 20 d) after the last castration, and post-surgical ADG was calculated. Lastly, at 21 d post castration, a blood sample was collected (as described above) and used to determine post-castration testosterone concentration.

After the end of the experimental period, all animals were incorporated into the faculty herd.

Behavioral registers

After the 15-d acclimatization period, the social hierarchy pre-castration was determined at ~07:30 am, based on the record of the frequencies of affiliative and agonistic interactions through the application of the ethogram described in Table 4, identifying animals as authors and receptors. This behavioral observation was performed in loco continuously by the focal animal sampling method [47] for 2 h after the first feeding of concentrate of the day, for five consecutive days by the same evaluator (CMM). This evaluator was a member of the team management of the bulls, taking care their since arrival, then the bulls were adapted to the presence of this human. The choice of the behavioral observation period was based on a previous study, in which 88% of the agonistic behaviors occurred during feeding due to competition for resources [48]. To characterize post-castration social hierarchy, 43 d after the castration of the last bull, behavioral observations were repeated, as described above.

Postoperative inflammation

The degree of surgical wound inflammation post-orchiectomy was evaluated by the same evaluator (HDGM) using a four-level score. Scoring was based on clinical evaluation of regional edema and swelling and the presence of haemorrhage or myiasis, and graded as follows: 0, 1, 2 and 3, representing no, mild, moderate, and severe inflammation, respectively.

Table 4 Ethogram	of affiliative and agonistic social	interaction frequency used to ch	naracterize social hierarchy of Nelore bulls

Category	Behaviour	Description
Agonistic	Mount	A male (author) raises the thoracic region of its body close to another male, flexes the thoracic members, and can stand on the rump of the other male (receptor) to perform the mount; with possibility of penetration or attempt when the receptor moves to any direction to avoid being mounted
	Fight	An animal (author) presses the forehead of another animal (receptor) with its own; both animals apply forward pressure in a vigorous, aggressive manner for an interval, with possible bumps and kicks
	Headbutt	An animal (author) uses its head to hit the other bull (receptor), forcing the receptor to move at least one step in any direction
Affiliative	Head-play	An animal (author) touches its head to the forehead of another animal (receptor), both animals apply forward non-vigorous pressure to the contact point

Plasma testosterone concentrations

Plasma testosterone concentrations were measured with a commercial ELISA kit (Testosterone ELISA Kit[®]; #582701 – Cayman Chemical, Ann Arbor, MI, USA), with a 3.9 pg/mL sensitivity. Pre-castration samples were diluted 1:24 with the ELISA Buffer included in the kit. Duplicates were performed for the first and last samples measured; the intra-assay CV was 7.4%. Although no dilution was performed, the samples did not reach the minimum limit of identification. Therefore, the minimum detectable level indicated by the company (3.9 pg/mL) was used.

Statistical analyses

All statistical analyses were performed by the same data scientist (PHET), using the software R with integrated developing system RStudio (Version 4.0.2 (2020–06-22), RStudio, Inc.). Various packages and functions were used in the format 'function{package}' according to the programming language in R. An α level of 5% was used for all tests. For the analyses below, bodyweight considered was the last bodyweight of either the pre- or post-castration intervals.

The ADG was calculated using the following equation:

$$ADG = \frac{(Wf - Wi)}{d}$$

ADG = average daily gain; Wf = body weight at the end of the experiment; Wi = body weight at the beginning of the experiment; d = average interval (d) between the two weights.

A priori, the inter-relation between bulls was analyzed with exploratory statistical techniques. The frequency of agonistic behaviors was the sum of the frequency of mounts, fights, and headbutts. Four social network analyses (SNA) were performed ('as_data_frame{igraph}'), one for each behavioral category (agonistic and affiliative) in pre- and post-castration moments. The following parameters were extracted: asymmetry; diameter; connections; reciprocity; betweenness, closeness, degree (all, in, out), hub score (authors), and authorities score (receptors).

Furthermore, based on data extracted from the SNA, the balance index (BI) was calculated based on a previous report in dairy bulls (Foris et al., 2019), using the following equation:

$$BI = \frac{\frac{\text{INaffiliative} + F1}{\text{INagonistic} + F2}}{\frac{\text{OUTaffiliative} + F1}{\text{OUTagonistic} + F2}}$$

INaffiliative: frequency that the animal was the receptor of affiliative behavior; INagonistic: frequency that the animal was the receptor of agonistic behavior OUT-affiliative: frequency that the animal was the author of affiliative behavior; OUTagonistic: frequency that the animal was the author of agonistic behavior; F1: correction factor of 0,005; F2: correction factor of 0,001. A small value was used as a correction factor to avoid a zero quotient in the absence of behavior display (adapted from [49]).

As indicated in previous studies that demonstrated the importance of agonistic and affiliative behaviors in bovine social hierarchy [49-52], the calculated BI was used to establish a ranking from 1st to 14th, based on social hierarchy classification.

Parameters from the SNA, in association with weight, ADG, testosterone, BI, and ranking, were subjected to a principal component analysis (PCA; princomp{stats}'). First, on the biplot of the PCA ('fviz_pca{factoextra}'), confidence ellipses were prepared based on the distribution of the density of the bulls in each moment. Then, through a qualitative judgment, the distance between each ellipsis and their distribution in the four quadrants of the biplot were analyzed, and the distance between ellipses and their relationship with the origin (convergence between the x and y axes of ellipses).

A posteriori, to confirm and interpret inferences of the results, confirmatory statistical analyses were performed. Data distributions were analyzed through histograms ('hist{graphics}'), quantile–quantile plots ('qqnorm{stats}') and boxplots ('ggboxplot{ggpubr}'); graphically, all variables were defined as non-normal. Therefore, variables were compared over time (pre- vs post- castration) with paired two-tailed Wilcoxon tests ('wilcox.test{stats}').

The delta (Δ) of the ranking was extracted by subtracting the classification attributed post- minus precastration. Thus, individuals with ascension in the social hierarchy ranking post castration were considered Δ positive, whereas those that downgraded were Δ negative.

To further investigate which factors related to the castration influenced the downgrading of individuals in the ranking, two logistic multilinear regression was done for each moment ('glm{stats}'). For the pre-castration moment, the possibility of the ranking be considered as Δ positive or negative (dichotomic) was used as the dependent variable, whereas the weight, ADG, and testosterone concentration were used as independent variables. For the post-castration moment, the same parameter was used as the dependent variable, whereas the weight, ADG, surgery order, and inflammation level were used as independent variables.

If the independent variable (inflammation level) had a significant effect, a Spearman correlation was performed ('rcorr{Hmisc}') with the independent variable – possibility of ranking of Δ being positive or negative. Lastly, for ADG after the castration, bulls with social hierarchy rank with negative Δ were compared to positive Δ using a non-paired, two-tailed Wilcoxon test.

Supplementary Information

The online version contains supplementary material available at https://doi. org/10.1186/s12917-023-03638-9.

Additional file 1:Table S1. Individual values for variables used in social net analyses for agonistic behavior (A), affiliative behavior (B) and hierarchy ranking, balance index (BI), testosterone, average daily weight gain (ADG), and scrotal circumference (C) before and after castration of Nelore Bulls. Table S2. Charge value, eigenvalue and variance of the principal component analyzes before and after castration of the Nelore bulls. In bold are charge values > 0.60 or < - 0.60.

Acknowledgements

Not applicable.

Authors' contributions

PHET, CLM, HDMG, FM, and JCPF conducted the design of the study. PHET, GR, JPK, and JCPF applied to achieve financial support. PHET, CMM, HDMG, AGRP, and GR worked daily on the animals handling. GR, FTN, and JCPF conducted the anaesthetic or surgical procedure. CMM and HDMG conducted data acquisition. PHET conducted statistical analysis. PHET, HDMG, FM, and JCPF conducted interpretation of results. PEHT, CMM, and HDMG written the first draft of the manuscript. PHET, CLM, FM, GR, JPK, and JCPF revised the final of the manuscript. All authors read and approved the final manuscript.

Funding

The authors thank São Paulo Research Foundation (FAPESP) by grant nº 18/02007–6 for financial support of the purchase, food, testicular analysis,

blood gas analysis, drugs, and medical procedures involving the bulls, and by grant n° 19/14068–2 for the one undergraduate scholarship.

Availability of data and materials

The datasets used and analyzed during the current study are available on supplementary material.

Declarations

Ethics approval and consent to participate

The Ethics Committee on the Use of Animals (CEUA), of School of Veterinary Medicine and Animal Science, São Paulo State University, registered (number 01.0115.2014) on the National Council for Control of Animal Experimentation, linked to the Ministry of Science, Technology, Innovations and Communications, approved this study (ID 029/2018). The bulls studied in the present study were purchased exclusively for the experiment, not being applied any consent to participate by owner.

Consent for publication

Not applicable.

Competing interests

The authors declare that they have no competing interests.

Received: 19 August 2022 Accepted: 28 June 2023 Published online: 15 July 2023

References

- Mellor DJ, Beausoleil NJ, Littlewood KE, McLean AN, McGreevy PD, Jones B, et al. The 2020 Five Domains Model: Including Human–Animal Interactions in Assessments of Animal Welfare. Anim 2020, Vol 10, Page 1870. Multidisciplinary Digital Publishing Institute; 2020;10:1870. Available from: https://www.mdpi.com/2076-2615/10/10/1870/htm. [Cited 2022 Aug 12].
- 2. Broom DM. INDICATORS OF POOR WELFARE. 1986.
- Broom DM. Animal welfare: concepts and measurement. J Anim Sci Oxford Academic. 1991;69:4167–75. Available from: https://academic. oup.com/jas/article/69/10/4167/4705004. [Cited 2022 Sep 18].
- Tucker CB, Coetzee JF, Stookey JM, Thomson DU, Grandin T, Schwartzkopf-Genswein KS. Beef cattle welfare in the USA: identification of priorities for future research. Anim Heal Res Rev Cambridge University Press. 2015;16:107–24. Available from: https://www.cambridge.org/core/ journals/animal-health-research-reviews/article/abs/beef-cattle-welfa re-in-the-usa-identification-of-priorities-for-future-research/726F536DCD 8656E332EB645FA5162BE0. [Cited 2022 Sep 18].
- Leme PR, Boin C, Célia R, Margarido C, Tedeschi LO, Carlos O'farril J, et al. Desempenho em confinamento e característica de carcaça de bovinos machos de diferentes cruzamentos abatidos em três faixas de peso. Rev bras zootec. 2000;29:2347–53.
- Kondo S, Hurnik JF. Stabilization of social hierarchy in dairy cows. Appl Anim Behav Sci. 1990;27:287–97.
- Val-Laillet D, de Passillé AM, Rushen J, von Keyserlingk MAG. The concept of social dominance and the social distribution of feeding-related displacements between cows. Appl Anim Behav Sci. 2008;111:158–72.
- Gleerup KB, Andersen PH, Munksgaard L, Forkman B. Pain evaluation in dairy cattle. Appl Anim Behav Sci. 2015;171:25–32. Available from: https://www.sciencedirect.com/science/article/pii/S0168159115002269. [Cited 2019 Jan 31].
- Beilharz RG, Zeeb K. Social dominance in dairy cattle. Appl Anim Ethol. 1982;8:79–97 (Elsevier).
- Bouissou MF. Effect of injections of testosterone propionate on dominance relationships in a group of cows. Horm Behav. 1978;11:388–400 (Academic Press).
- Partida JA, Olleta JL, Campo MM, Sañudo C, María GA. Effect of social dominance on the meat quality of young Friesian bulls. Meat Sci. 2007;76:266–73 (Elsevier).

- Patison KP, Swain DL, Bishop-Hurley GJ, Robins G, Pattison P, Reid DJ. Changes in temporal and spatial associations between pairs of cattle during the process of familiarisation. Appl Anim Behav Sci. 2010;128:10–7 (Elsevier).
- 13. Tennessen T, Price MA, Berg RT. The social interactions of young bulls and steers after re-grouping. Appl Anim Behav Sci. 1985;14:37–47 (Elsevier).
- Grant C. Behavioural responses of lambs to common painful husbandry procedures. Appl Anim Behav Sci. 2004;87:255–73 (Elsevier).
- Fordyce G, Fitzpatrick LA, Cooper NJ, Doogan VJ, De Faveri J, Holroyd RG. Bull selection and use in northern social behaviour and management. Anim Reprod Sci. 2002;71:81–99 (Elsevier).
- Cross HR, Schanbacher BD, Crouse JD. Sex, age and breed related changes in bovine testosterone and intramuscular collagen. Meat Sci Elsevier. 1984;10:187–95.
- Cavigelli SA, Pereira ME. Mating season aggression and fecal testosterone levels in male ring-tailed lemurs (Lemur catta). Horm Behav. 2000;37:246– 55 (Academic Press).
- Mendonça-Furtado O, Edaes M, Palme R, Rodrigues A, Siqueira J, Izar P. Does hierarchy stability influence testosterone and cortisol levels of bearded capuchin monkeys (Sapajus libidinosus) adult males? A comparison between two wild groups. Behav Processes. 2014;109:79–88 (Elsevier).
- 19 Gesquiere LR, Learn NH, Simao MCM, Onyango PO, Alberts SC, Altmann J. Life at the top: rank and stress in wild male baboons. Science (80-). Am Assoc Adv Sci. 2011;333:357–60. Available from: https://www.science.org/ doi/10.1126/science.1207120. [Cited 2022 July 14].
- 20 Higham JP, Heistermann M, Maestripieri D. The endocrinology of male rhesus macaque social and reproductive status: a test of the challenge and social stress hypotheses. Behav Ecol Sociobiol. 2013;67:19–30. Available from: https://link.springer.com/article/10.1007/s00265-012-1420-6. [Cited 2022 July 14].
- Monder C, Sakai RR, Miroff Y, Blanchard DC, Blanchard RJ. Reciprocal changes in plasma corticosterone and testosterone in stressed male rats maintained in a visible burrow system: evidence for a mediating role of testicular 11 beta-hydroxysteroid dehydrogenase. Endocrinology Oxford Acad. 1994;134:1193–8. Available from: https://academic.oup.com/endo/ article/134/3/1193/3035802. [Cited 2022 July 14].
- 22. Sachser N. Short-term responses of plasma norepinephrine, epinephrine, glucocorticoid and testosterone titers to social and non-social stressors in male guinea pigs of different social status. Physiol Behav. 1987;39:11–20 (Elsevier).
- Petersen WE, Spielman A, Pomeroy BS, Boyd WL. Effect of Thyroidectomy upon Sexual Behavior of the Male Bovine: 10.3181/00379727-46-11873P. SAGE PublicationsSage UK: London, England; 1941;46:16–7. Available from: https://doi.org/10.3181/00379727-46-11873p?journalCode=ebma. [Cited 2022 July 14].
- Broom DM, Leaver JD. Effects of group-rearing or partial isolation on later social behaviour of calves. Anim Behav. 1978;26:1255–63 (Academic Press).
- Finnerty M, Enright WJ, Prendiville DJ, Spicer LJ, Roche JF. The effect of different levels of gonadotropin-releasing hormone antibody titres on plasma hormone concentrations, sexual and aggressive behaviour, testis size and performance of bulls. Anim Sci Cambridge University Press. 1996;63:51–63. Available from: https://www.cambridge.org/core/journ als/animal-science/article/abs/effect-of-different-levels-of-gonadotrop inreleasing-hormone-antibody-titres-on-plasma-hormone-concentrat ions-sexual-and-aggressive-behaviour-testis-size-and-performance-ofbulls/F931C01578623E6FAFABD7F4F1204A1B. [Cited 2022 July 14].
- Huxsoll CC, Price EO, Adams TE. Testis function, carcass traits, and aggressive behavior of beef bulls actively immunized against gonadotropinreleasing hormone. J Anim Sci Oxford Academic. 1998;76:1760–6. Available from: https://academic.oup.com/jas/article/76/7/1760/46252 56. [Cited 2022 July 14].
- Stafford KJ, Mellor D. The welfare significance of the castration of cattle: a review. Taylor Francis Group. 2011;53:271–8. Available from: https://www. tandfonline.com/doi/abs/10.1080/00480169.2005.36560. [Cited 2022 July 14].
- 28. Marti S, Devant M, Amatayakul-Chantler S, Jackson JA, Lopez E, Janzen ED, et al. Effect of anti-gonadotropin-releasing factor vaccine and band castration on indicators of welfare in beef cattle. J Anim Sci Oxford

Academic. 2015;93:1581–91. Available from: https://academic.oup.com/ jas/article/93/4/1581/4703475. [Cited 2022 July 14].

- Bolado-Sarabia JL, Pérez-Linares C, Figueroa-Saavedra F, Tamayo-Sosa AR, Barreras-Serrano A, Sánchez-López E, et al. Effect of immunocastration on behaviour and blood parameters (cortisol and testosterone) of Holstein bulls. Austral J Vet Sci Universidad Austral de Chile Facultad de Ciencias Veterinarias. 2018;50:77–81. Available from: http://www.scielo.cl/scielo. php?script=sci_arttext&pid=S0719-81322018000200077&lng=es&nrm= iso&tlng=en. [Cited 2022 Sep 18].
- Langbein J, Puppe B. Analysing dominance relationships by sociometric methods—a plea for a more standardised and precise approach in farm animals. Appl Anim Behav Sci. 2004;87:293–315 (Elsevier).
- de Souza O, Luiz I, Celestino D, Laerte J, Braido L, da Silva L, et al. Performance and ingestive and social behavior of young cattle with different sexual conditions supplemented in Aruana pasture. Semin Ciências Agrárias. 2018;39:2565–80. Available from: https://www.redalyc.org/articulo.oa?id=445759861024. [Cited 2022 July 14].
- Machida T, Yonezawa Y, Noumura T. Age-associated changes in plasma testosterone levels in male mice and their relation to social dominance or subordinance. Horm Behav. 1981;15:238–45 (Academic Press).
- Ely DL. Hypertension, social rank, and aortic arteriosclerosis in CBA/J mice. Physiol Behav. 1981;26:655–61 (Elsevier).
- 34 Barnard CJ, Behnke JM, Sewell J. Social status and resistance to disease in house mice (Mus musculus): status-related modulation of hormonal responses in relation to immunity costs in different social and physical environments. Ethology. 1996;102:63–84. Available from: https://onlin elibrary.wiley.com/doi/full/10.1111/j.1439-0310.1996.tb01104.x. [Cited 2022 Sep 18].
- Benner S, Endo T, Kakeyama M, Tohyama C. Environmental insults in early life and submissiveness later in life in mouse models. Front Neurosci Front Res Foundation. 2015;9:91.
- 36. Šabanović M, Liu H, Mlambo V, Aqel H, Chaudhury D. What it takes to be at the top: The interrelationship between chronic social stress and social dominance. Brain Behav. John Wiley & Sons, Ltd; 2020;10:e01896. Available from: https://onlinelibrary.wiley.com/doi/10.1002/brb3.1896. [Cited 2022 July 14].
- Williamson CM, Lee W, Romeo RD, Curley JP. Social context-dependent relationships between mouse dominance rank and plasma hormone levels. Physiol Behav. 2017;171:110–9 (Elsevier).
- Williamson CM, Lee W, Curley JP. Temporal dynamics of social hierarchy formation and maintenance in male mice. Anim Behav. 2016;115:259–72 (Academic Press).
- 39 Martin LJ, Tuttle AH, Mogil JS. The interaction between pain and social behavior in humans and rodents. Curr Top Behav Neurosci. 2014;20:233– 50. Available from: https://link.springer.com/chapter/10.1007/7854_ 2014_287. [Cited 2022 Aug 12].
- 40. Farabollini F, Giordano G, Carli G. Tonic pain and social behavior in male rabbits. Behav Brain Res. 1988;31:169–75 (Elsevier).
- Khosravi H, Khalilzadeh E, Vafaei Saiah G. Pain-induced aggression and changes in social behavior in mice. Aggress Behav. John Wiley & Sons, Ltd; 2021;47:89–98. Available from: https://onlinelibrary.wiley.com/doi/ full/10.1002/ab.21912. [Cited 2022 July 14].
- Tansley SN, Tuttle AH, Wu N, Tohyama S, Dossett K, Gerstein L, et al. Modulation of social behavior and dominance status by chronic pain in mice. Genes, Brain Behav. John Wiley & Sons, Ltd; 2019;18:e12514. Available from: https://onlinelibrary.wiley.com/doi/full/10.1111/gbb.12514. [Cited 2022 July 14].
- 43. Rizzoto G, Ferreira JCP, Mogollón Garcia HD, Teixeira-Neto FJ, Bardella LC, Martins CL, et al. Short-term testicular warming under anesthesia causes similar increases in testicular blood flow in Bos taurus versus Bos indicus bulls, but no apparent hypoxia. Theriogenology. 2020;145:94–9 (Elsevier).
- 44. Russell WMS, Burch RL. The principles of humane experimental technique. London, UK: Methuen Publishing Ltd; 1959.
- 45. Banks RE. The 4th R of research. Contemp Top Lab Anim Sci. 1995;34:50-1.
- 46. de Oliveira FA, Luna SPL, do Amaral JB, Rodrigues KA, Sant'Anna AC, Daolio M, et al. Validation of the UNESP-Botucatu unidimensional composite pain scale for assessing postoperative pain in cattle. BMC Vet Res. 2014;10:1–14. Available from: https://link.springer.com/articles/10.1186/ s12917-014-0200-0. [Cited 2020 Nov 3].
- Martin P, Bateson PPG. Measuring behaviour : an introductory guide. 1993.

- Val-Laillet D, Guesdon V, von Keyserlingk MAG, de Passillé AM, Rushen J. Allogrooming in cattle: Relationships between social preferences, feeding displacements and social dominance. Appl Anim Behav Sci. 2009;116:141–9 (Elsevier).
- Foris B, Zebunke M, Langbein J, Melzer N. Comprehensive analysis of affiliative and agonistic social networks in lactating dairy cattle groups. Appl Anim Behav Sci. 2019;210:60–7 (Elsevier).
- Šárová R, Gutmann AK, Špinka M, Stěhulová I, Winckler C. Important role of dominance in allogrooming behaviour in beef cattle. Appl Anim Behav Sci. 2016;181:41–8 (Elsevier).
- de Freslon I, Peralta JM, Strappini AC, Monti G. Understanding allogrooming through a dynamic social network approach an example in a group of dairy cows. Front Vet Sci Front Media SA. 2020;7:535.
- Pinheiro Machado TM, Machado Filho LCP, Daros RR, Pinheiro Machado GTB, Hötzel MJ. Licking and agonistic interactions in grazing dairy cows as indicators of preferential companies. Appl Anim Behav Sci. 2020;227:104994 (Elsevier).

Publisher's Note

Springer Nature remains neutral with regard to jurisdictional claims in published maps and institutional affiliations.

Ready to submit your research? Choose BMC and benefit from:

- fast, convenient online submission
- thorough peer review by experienced researchers in your field
- rapid publication on acceptance
- support for research data, including large and complex data types
- gold Open Access which fosters wider collaboration and increased citations
- maximum visibility for your research: over 100M website views per year

At BMC, research is always in progress.

Learn more biomedcentral.com/submissions

